

#### CHI Learning & Development (CHILD) System

#### **Project Title**

Reducing waste by reorganising instrument sets for dental treatment in NHGP

#### **Project Lead(s) and Members**

Project Lead(s): Dr Tan Sze Lin, Tan Hue Min

Project Members: Siti Rafeah Binte Selamat, Chiew Guat Kim, Nur Syuhadah Binte

Jumaddin, Margaret Lee Suat Choo

#### Organisation(s) Involved

National Healthcare Group Polyclinics

#### Healthcare Family Group(s) Involved in this Project

Medical, Ancillary Staff

#### **Applicable Specialty or Discipline**

Dentistry

#### **Project Period**

Start date: March 2021

Completed date: March 2022

#### **Aims**

To reduce manpower time in packing, retrieving, opening and recording of instruments by reorganising the number of dental instrument sets to 5 or less for dental treatment at NHGP Toa Payoh Dental Clinic within 4 months

#### **Background**

See poster appended/below



#### CHI Learning & Development (CHILD) System

#### **Methods**

See poster appended/below

#### Results

See poster appended/below

#### **Lessons Learnt**

Not available

#### Conclusion

See poster appended/below

#### **Additional Information**

Accorded the NHG Quality Day 2022 (Category A: Improving and Sustaining Quality & Safety) Merit Award

#### **Project Category**

Care & Process Redesign

Productivity, Time Saving, Operation Management, Inventory Management

#### **Keywords**

Packing and Retrieval of Equipment, Stocktaking

#### Name and Email of Project Contact Person(s)

Name: Dr Tan Sze Lin

Email: sze lin tan@nhgp.com.sg



# Reducing waste by reorganizing instrument sets for dental treatment in NHGP

National Healthcare Group

Adding years of healthy life

# Dr Tan Sze Lin, OHT Tan Hue Min, Dental

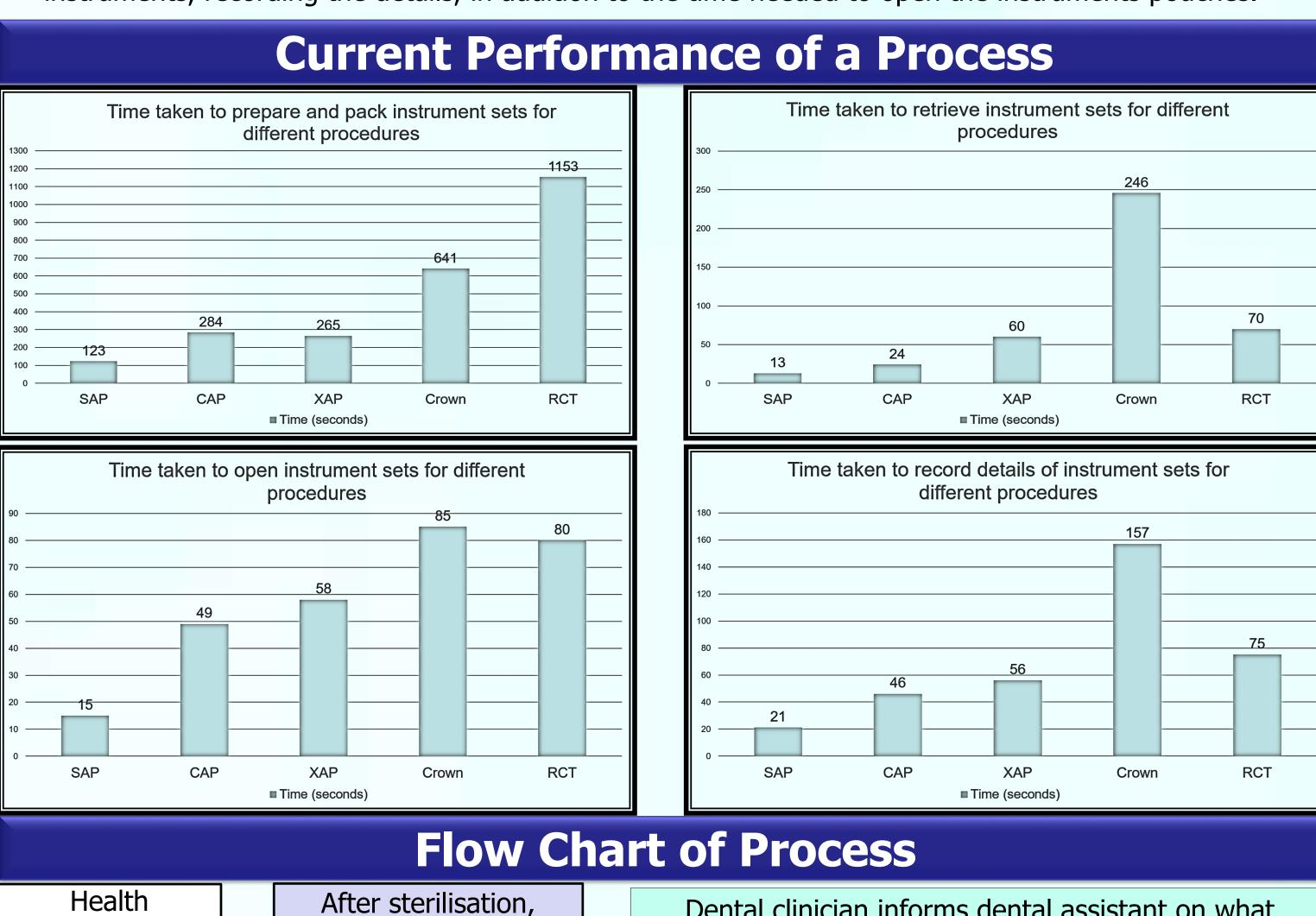
# **Mission Statement**

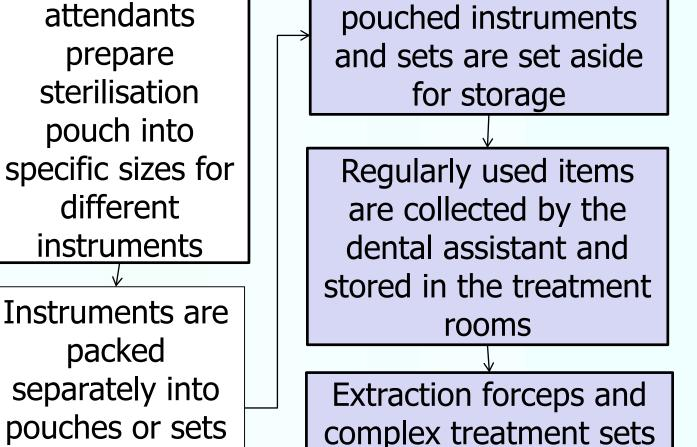
To reduce manpower time in packing, retrieving, opening and recording of instruments by reorganizing the number of dental instrument sets to 5 or less for dental treatment at NHGP Toa Payoh Dental Clinic within 4 months

Team Members				
	Name	Designation	Department	
Team Leaders	Dr Tan Sze Lin	Senior Dental Surgeon	Dental	
	Tan Hue Min	Senior Oral Health Therapist	Dental	
Team Members	Siti Rafeah Binte Selamat	Senior Dental Assistant	Dental	
	Chiew Guat Kim	Senior Dental Assistant	Dental	
	Nur Syuhadah Binte Jumaddin	Dental Assistant	Dental	
	Lee Suat Choo Margaret	Dental Assistant	Dental	

## **Evidence for a Problem Worth Solving**

- Different types of dental treatments require different types of dental instruments. The types of dental treatment provided at the polyclinic include: Scaling and Polishing (SAP), Filling (CAP), Extractions (XAP), Crown treatment, Root Canal Treatment (RCT). Each dental treatment type requires different dental instruments which ranges from 3 pouched items/set to 20 pouched items/sets.
- Majority of the dental instruments are packed separately in pouches for sterilization. So, if the procedure requires a lot of instruments, Health Attendant (HA) in the sterilisation room will have to spend a substantial amount of time preparing the pouches and packing the instruments into pouches.
- For daily accountability of the sets and instruments used during treatment, sterilisation details of the sticky labels on all the sets and instruments used for each patient have to be recorded on an instrument tracking form: Autoclave number, Lot number, Load number, Expiry date, Sets/Packs. The form was designed to have 5 line allocated for each patient (5 items), but some dental procedure may require up to 21 items.
- Commonly used dental instruments are stored in the treatment rooms/cubicles, but due to space limitation, some instruments are stored in the sterilization room. So, if the procedure requires a lot of instruments, dental assistant (DA) will have to spend a substantial amount of time retrieving the instruments, recording the details, in addition to the time needed to open the instruments pouches.





are stored in the

sterilisation room

before

sterilisation

Dental clinician informs dental assistant on what treatment will be done

Dental assistant retrieves the instruments from treatment room drawers

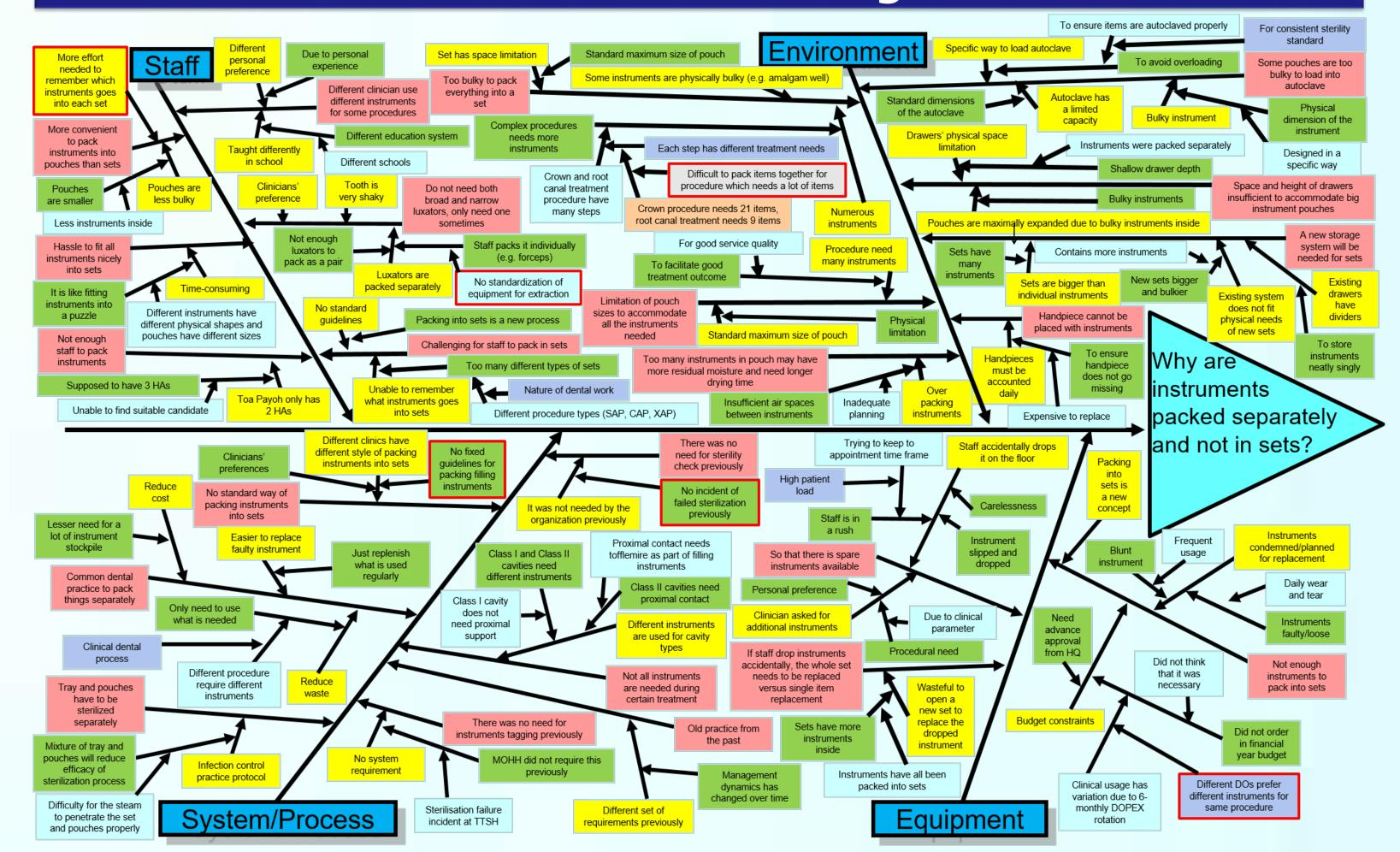
retrieve special instruments when needed

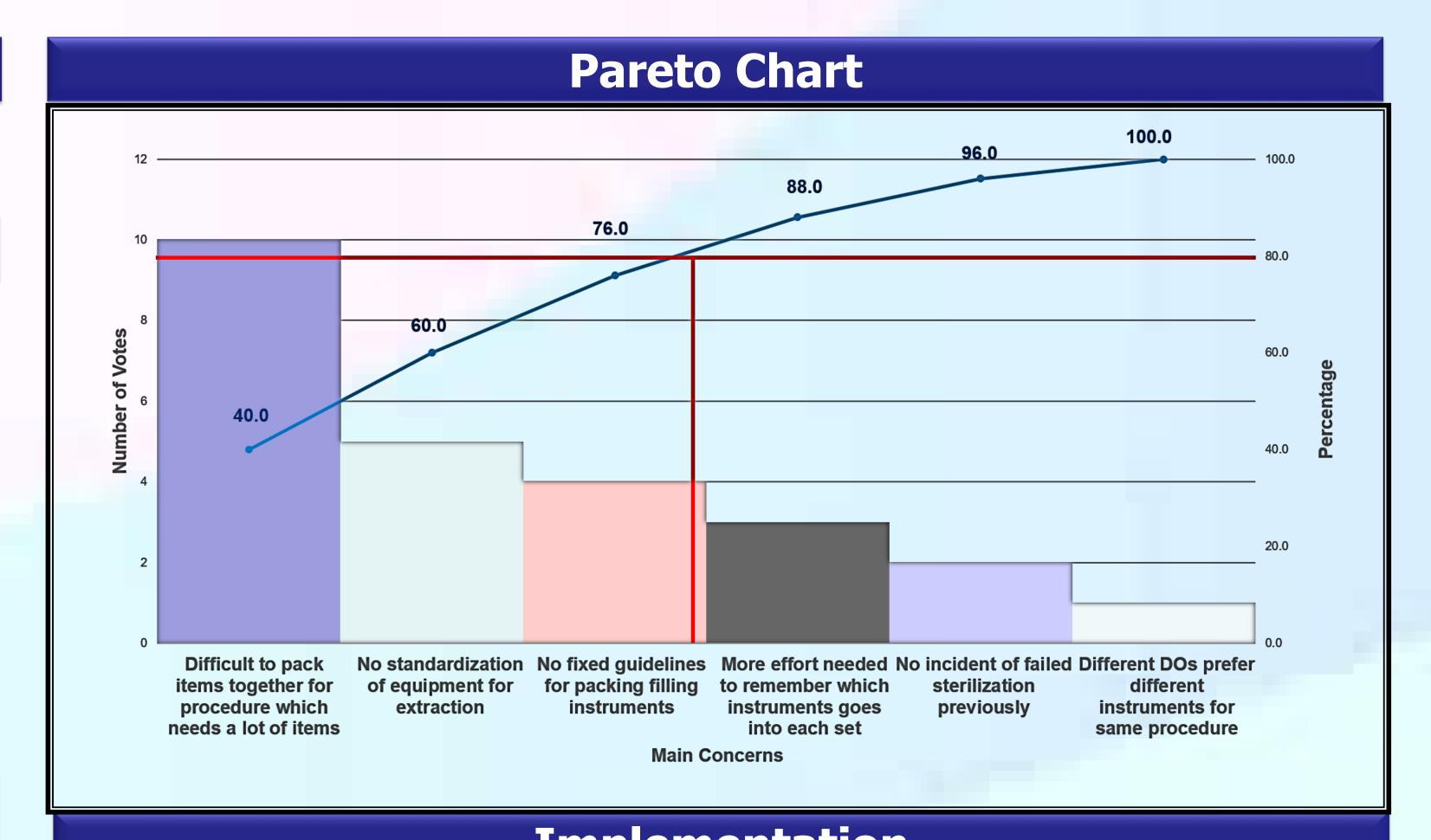
Dental assistant goes to the sterilisation room to

Dental assistant opens the instruments/set after doing sterility check with the dental clinicians

Dental assistant notes down sterilisation details of each instrument pouch/set (on hardcopy form before early 2021, on patient treatment records after early 2021)

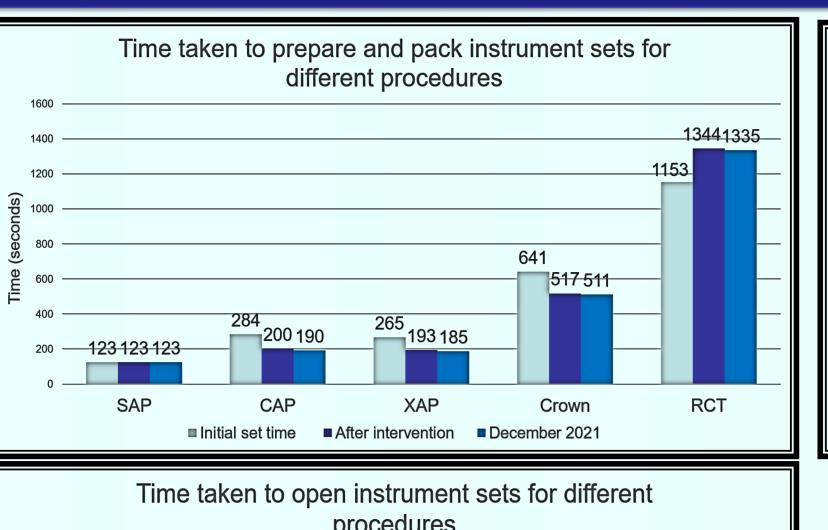
# **Cause and Effect Diagram**

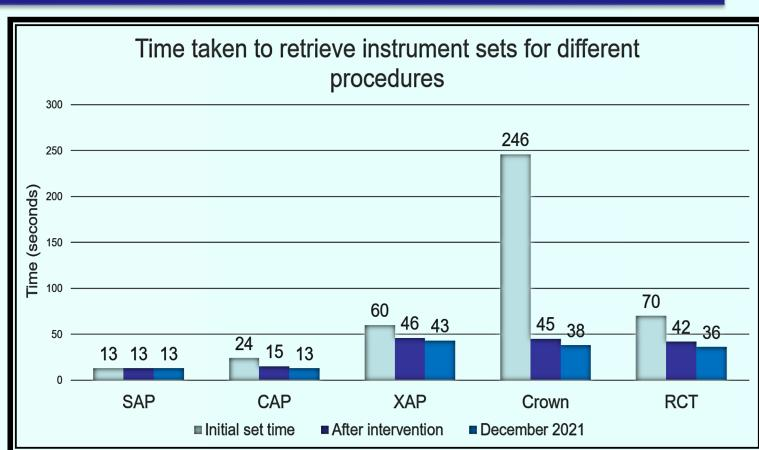




Implementation				
PROBLEM	INTERVENTION	DATE OF IMPLEMENTATION		
Difficult to pack items together for procedure which needs a lot of items	<ul><li>Create a crown treatment set</li><li>Create a RCT set</li></ul>	19 July 2019 23 July 2019		
No standardization of equipment for extraction	<ul><li>Create a luxator set</li><li>Create a suture set</li></ul>	29 April 2019		
No fixed guidelines for packing filling instruments	<ul> <li>Include tofflemire and miller forceps into cons set (proximal filling cons set)</li> <li>Include white stone burs into</li> </ul>	17 June 2019		
	cons bur set	24 June 2019		

### Results





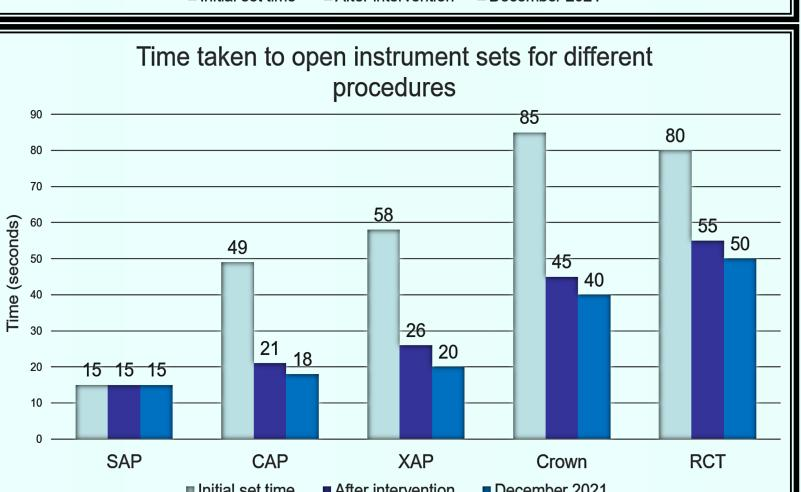
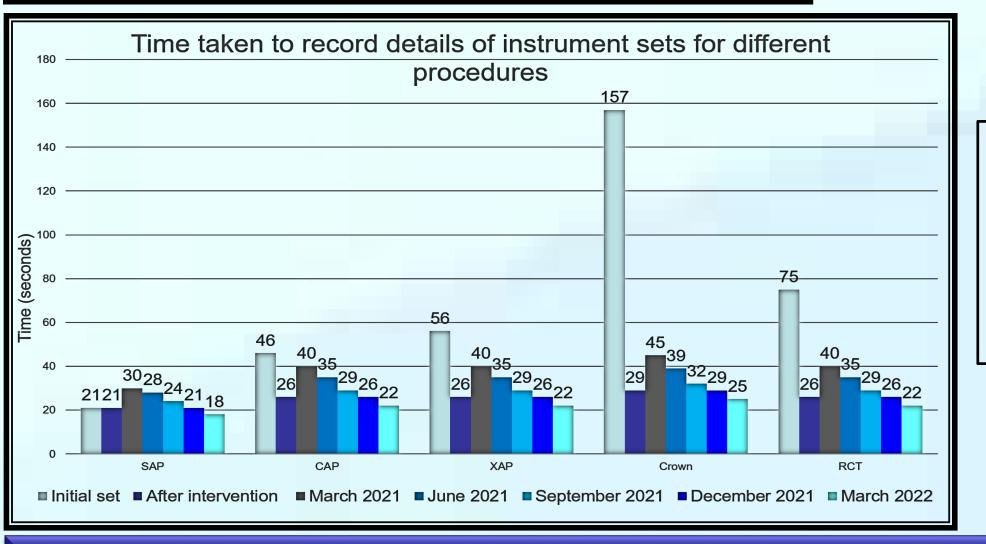


Chart tracking the timing from the initial condition, after intervention, and in Dec 2021 before proceeding to roll out the new packing methods to other clinics



pictorial guides during packing.

Chart tracking the timing from the initial condition, after intervention, and after the dental clinic migrated from writing on hard copy forms to staff electronically inputting the sterilisation details of the sterile set/pouch onto patient treatment records.

# **Cost Savings**

- Overall, except for the packing of the root canal treatment set, there were a reduction of manpower time needed to pack, retrieve, open and record the instrument sets after organizing instruments into sets.
- In addition to reduction of manpower time, there were material cost savings as well as lesser pouches and chemical indicators are required for the instruments of each procedures.

# **Problems Encountered**

- Some of the procedures started off with numerous pouches and it was a huge challenge to reduce it down. Alternative forms of packaging(cassette tray) had to be sourced to hold all the items, which incurred some additional cost.
- With the use of cassette tray, HAs needed more packing time to arrange the items properly even though it saved the DA's time in retrieving, opening and recording the instrument sets.
- Due to unfamiliarity with the layouts of the new instrument sets, the HAs needed additional time to refer to
- Even though the instruments were arranged properly during packing, DAs noticed that some of the instruments moved out of alignment in the cassette tray due to movement during sterilization, storage and transport of the instruments set.
- For the crown preparation set, the team were unable to reduce the number of instrument pouches to 5 or less due to space limitation of the cassette tray.

# **Strategies to Sustain**

- Plans to spread the new methods of packing of instruments into sets with the other clinics for implementation
- Have pictorial guides of each instrument set for reference on what items are packed into sets
- Dental staff are welcomed to give suggestions on how to improve the instruments set so as to ensure
- the instrument sets designs are kept up to date with the clinicians' demands
  To source for bigger cassette trays to accommodate for more instruments in each sets